



On time 9:33 Warninster

0

2 min late 9:34

MARCH 31-DECEMBER 30

amphilsoc.org Warmanater 30th Street Gray

Intersection

AN EXHIBITION AT THE ARE MUS

American Philosop Intersectio

pring/Summer 202

About Intersection & OOH

The Intersection Difference: Philadelphia Intersection has the most comprehensive and targeted media solutions available





One million Philly suburbs residents live within a mile of a SEPTA station



98% of Philadelphians reached each week by Intersection media



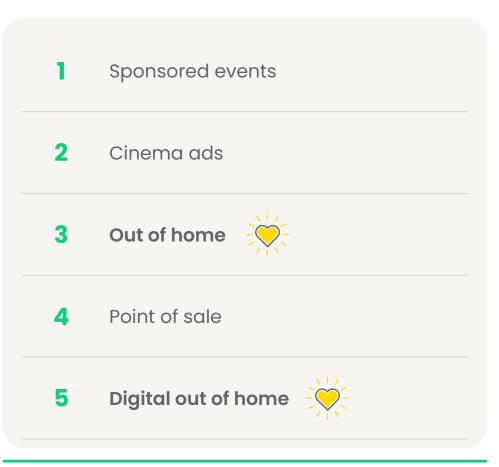
60 people per acre live in downtown Philadelphia. This is 4X more than the surrounding suburbs

Source: 1 - Philly Mag, 2 - Transit authority service reports, 3-Geopath

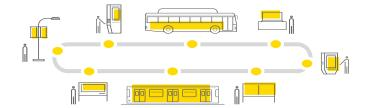
Static and digital out of home ads rank in the top 5 of consumer media channel preference



Source Kantar Media Reactions 2023:



OOH media weaves through the physical world, reaching consumers along inherently personal paths to purchase and leaves a lasting impression for your brand





increase in perception
 of brand quality for
 advertisers that dedicated 15%
 or more budget to OOH



of adults have used internet search after seeing an OOH ad



of adults recall seeing an OOH ad



in sales generated for every \$1 spent on OOH



Proposed Media & Proposal Breakdown





Rail Interiors

Rail Interiors place your ad directly in front of passengers, providing the perfect way to communicate with this captive audience.

Specs				
Interior Car Card	Car Card 33.25" H x 21" W			
4-Week Pricing & Impressions Per Unit				
Rate Card Price	\$150			
Company Floor Price	\$80			
Impressions	5,981			

Rail 2-Sheets

Give your brand an unmistakable presence on all rail lines including SEPTA, and AMTRAK Rail Lines. They are highly visible to the sea of commuters who wait an average of 10 minutes for their trains to arrive.

Specs

2-Sheet 46" H x 60" W

4-Week Pricing & Impressions Per Unit

Rate Card Price	\$1,100
Company Floor Price	\$750
Impressions	59,959



Digital Platform & Station

Place your ad on screens where consumer engagement is high. Screens provide departure and arrivals, and relevant transit content, drawing consistent attention from commuters.

Specs

Screen Size	Varies by Station
Screen Resolution	1920 x 1080

4-Week Pricing Per Unit	
Rate Card Price	\$1,250
Company Floor Price	\$1,000







Interior Cards

PATCO Interiors place your ad directly in front of passengers, providing the perfect way to communicate with this captive audience.

Interior Car Card	11″ H x 28″ W
	22" H x 21" W
	11″ H x 56″ W

4-Week Pricing & Impressions Per Unit

Rate Card Price	\$75
Discounted Price	\$45
Impressions	2,063


PATCO Digital Displays

There are over 50 digital screens located throughout the PATCO Rail System. Each station offers different numbers of screens to best reach each station's audience & riders.

Specs	
Resolution	1920 x 1080
Length	7.5s

4-Week Pricing & Impressions Per Unit

Rate Card Price	\$1,000 per screen		
Company Floor Price	\$500 per screen		
Impressions	Varies - Average: 83,788		



April Start

Media	Total Duration	Total Units	Total Production	Total Rate Card	TOTAL MEDIA	Total Impressions
Regional Rail Interiors	8 Weeks Paid 4 Weeks BONUS	75	\$431.25	\$33,750	\$3,750	606,150
PATCO 2-sheets	8 Weeks Paid 4 Weeks BONUS	11 Paid 5 Bonus	\$936	\$52,800	\$4,400	1,548,720
PATCO Interiors	8 Weeks Paid 4 Weeks BONUS	50	\$225	\$11,250	\$2,000	779,400
RR Station Digital	12 Weeks BONUS	5 Bonus	\$0	\$18,750	\$0	Varies
PATCO Station Digital	12 Weeks BONUS	9 Bonus	\$0	\$27,000	\$0	Varies
Tot	als:		\$1,592.25	\$143,550	\$10,150	2,934,270
 Bonus is Based on Available Space Extra Printed media is Filler. These units are not measured in the impression or the rate card amount, and do not carry a city tax. Filler units are placed whenever and wherever media is needed and can be changed at any time. Digital Station Screens are not included in the overall impression count as they vary by station. 				Grand Total: Discount:	\$11,742.25 92.93%	



Maps & More Information



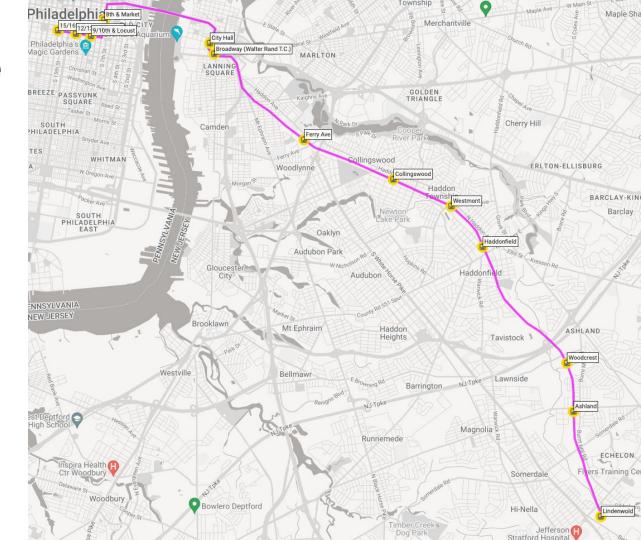
PATCO The High Speed Transit Line connecting Philadelphia and New Jersey

- Connects Philadelphia to Camden County
- 10.8 million annual ridership and 37,800+ weekday riders in 2019
- Operates 24 hours a day, 7 days a week

PATCO Coverage <u>Map</u>

- 15/16th & Locust Philadelphia
- 12/13th & Locust Philadelphia
- 9/10 & Locust Philadelphia
- 8th & Market Philadelphia
- City Hall New Jersey
- Broadway New Jersey
- Ferry Ave New Jersey
- Collingswood New Jersey
- Westmont New Jersey
- Haddonfield New Jersey
- Woodcrest New Jersey
- Ashland New Jersey

• Lindenwold - New Jersey



Woodcrest Station

Woodcrest Station was designed as a Park and Ride facility with a direct connection to the adjacent Interstate 295 via exit 31. Woodcrest features expansive parking facilities as well, making this a huge hub for commuters.

Average Monthly Ridership: 74,452 2-Sheets: 45 Banners: 50 Digital Displays: 5



Haddonfield Station

In addition to two tracks for PATCO, a third track runs through Haddonfield station, mainly for New Jersey Transit's Atlantic City Line. Haddonfield also serves as a park and ride station.

Average Monthly Ridership: 48,580 2-Sheets: 16 Banners: 30 Digital Displays: 3



Westmont Station

Westmont Station is located Haddon Township, New Jersey. The station contains both metered and free parking and racks for up to 32 bicycles, perfect for commuters.

Average Monthly Ridership: 47,152 2-Sheets: 24 Banners: 30 Digital Displays: 3



Collingswood Station

Located between Philadelphia and New Jersey, Collingswood Station provides access to the nearby historic and shopping district along Haddon Avenue.

Average Monthly Ridership: 53,396 2-Sheets: 24 Banners: 20 Digital Displays: 3



Intersection

Contact Me!

Intersection

1635 Market Street, 17th Floor Philadelphia, PA 19103

Juelia Simon-Sarcone

Mobile: 609-602-7569 Juelia.Sarcone@intersection.com